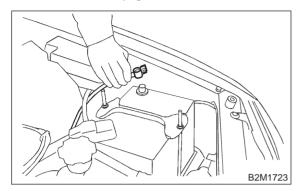
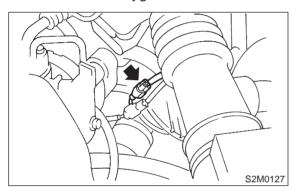
# 1. Front Exhaust Pipe

#### A: REMOVAL

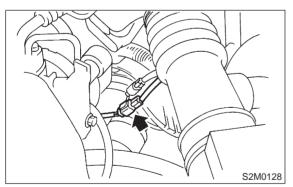
1) Disconnect battery ground cable.



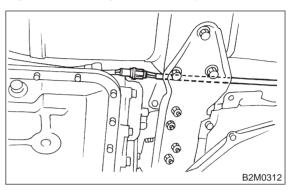
2) Disconnect front oxygen sensor connector.



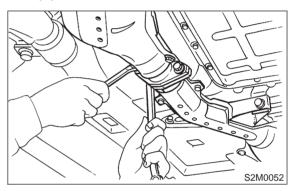
3) Disconnect rear oxygen sensor connector. (California spec. vehicles)



- 4) Lift-up the vehicle.
- 5) Disconnect rear oxygen sensor connector. (Except California spec. vehicles)



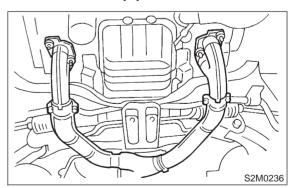
6) Separate center exhaust pipe from front exhaust pipe.



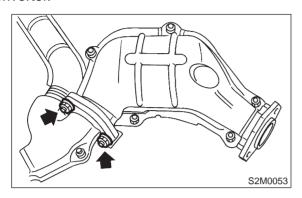
7) Remove bolts which hold front exhaust pipe onto cylinder heads.

#### **CAUTION:**

Be careful not to pull down front exhaust pipe and center exhaust pipe.



8) Separate front exhaust pipe from front catalytic converter.



#### **B: INSTALLATION**

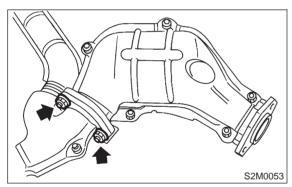
1) Install front catalytic converter to front exhaust pipe.

#### **CAUTION:**

Replace gaskets with new ones.

#### Tightening torque:

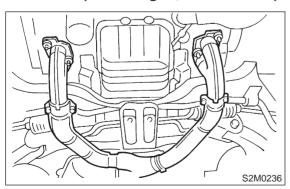
30±5 N·m (3.1±0.5 kg-m, 22.4±3.6 ft-lb)



2) Tighten bolts which hold front exhaust pipe onto cylinder heads.

#### Tightening torque:

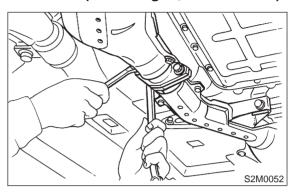
30±5 N·m (3.1±0.5 kg-m, 22.4±3.6 ft-lb)



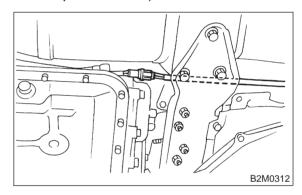
3) Install center exhaust pipe to front exhaust pipe.

#### Tightening torque:

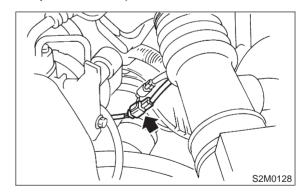
35±5 N·m (3.6±0.5 kg-m, 26.0±3.6 ft-lb)



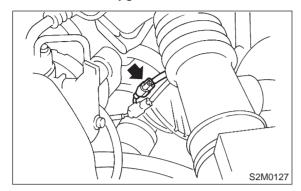
4) Connect rear oxygen sensor connector. (Except California spec. vehicles)



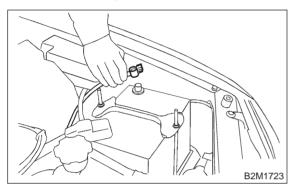
- 5) Lower the vehicle.
- 6) Connect rear oxygen sensor connector. (California spec. vehicles)



7) Connect front oxygen sensor connector.



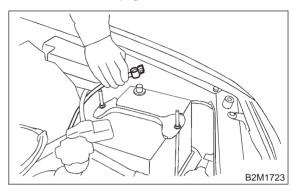
8) Connect battery ground cable.



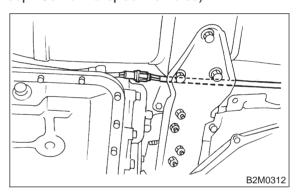
## 2. Center Exhaust Pipe

### A: REMOVAL

1) Disconnect battery ground cable.



- 2) Lift-up the vehicle.
- 3) Disconnect rear oxygen sensor connector. (Except California spec. vehicles)



4) Separate center exhaust pipe and rear catalytic converter assembly from rear exhaust pipe.

