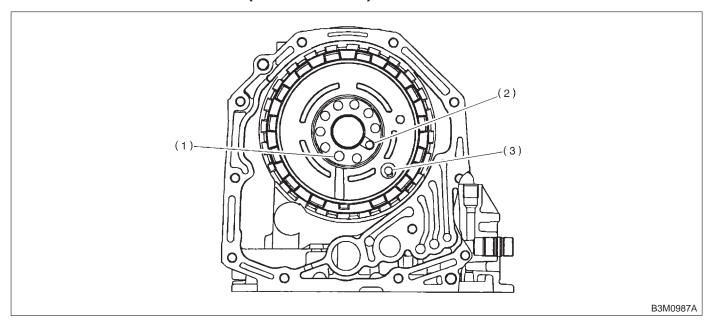
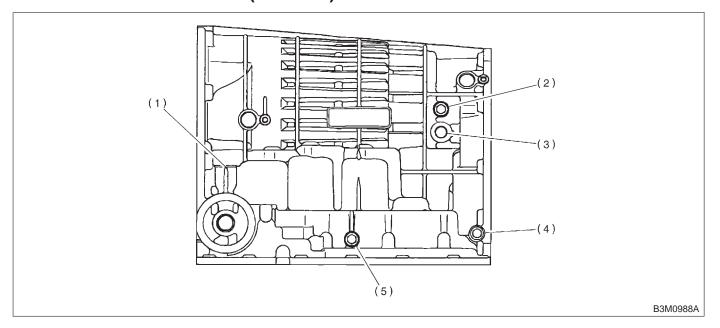
13. Fluid Passages

A: TRANSMISSION CASE (FRONT SIDE)



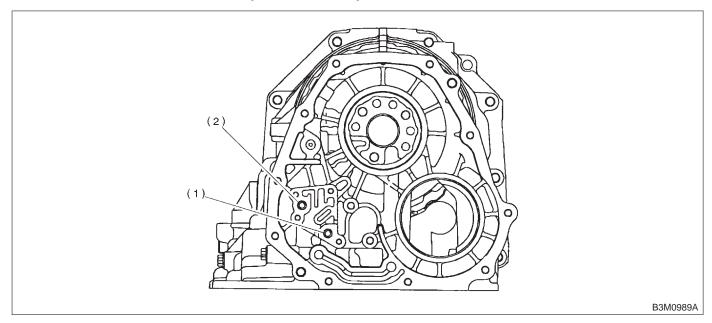
- (1) Low clutch pressure
- (2) Oil cooler inlet pressure
- (3) Low & reverse brake pressure

B: TRANSMISSION CASE (LH SIDE)



- (1) Oil cooler outlet pressure
- (2) Low & reverse brake pressure
- (3) Oil cooler inlet pressure
- (4) Low clutch pressure
- (5) 2-4 brake pressure

C: TRANSMISSION CASE (REAR SIDE)

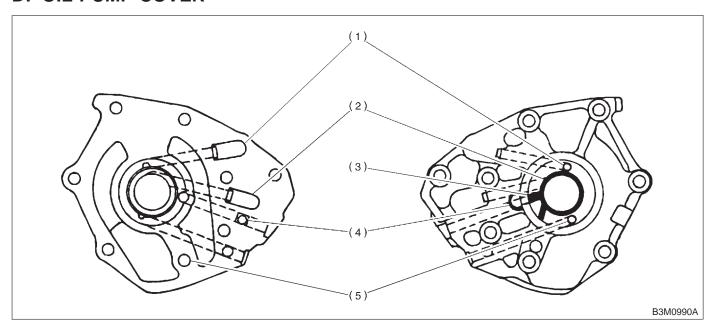


(1) Pilot pressure

(2) Line pressure

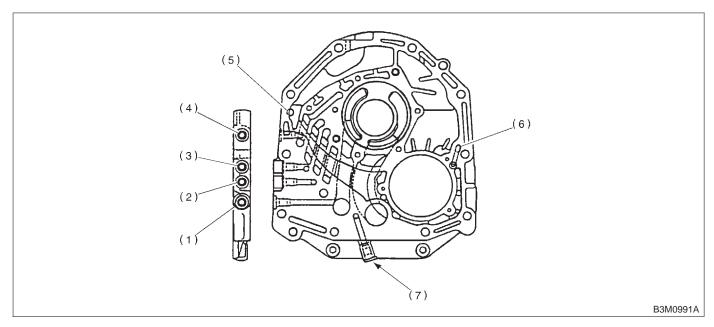
SPECIFICATIONS AND SERVICE DATA

D: OIL PUMP COVER



- (1) High clutch pressure
- (2) Lock-up release pressure
- (3) Front lubricating hole
- (4) Lock-up apply pressure
- (5) Reverse clutch pressure

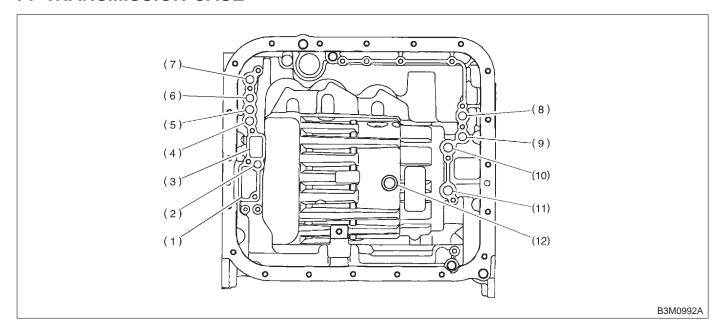
E: OIL PUMP HOUSING



- (1) Oil pump outlet pressure
- (2) Lock-up apply pressure
- (3) Lock-up release pressure
- (4) High clutch pressure
- (5) Drain
- (6) Air breather

(7) Reverse clutch pressure

F: TRANSMISSION CASE



- (1) Oil pump inlet port
- (2) Reverse clutch pressure
- (3) Oil pump outlet port
- (4) Lock-up apply pressure
- (5) Lock-up release pressure
- (6) High clutch pressure
- (7) Oil cooler outlet pressure
- (8) Line pressure

- (9) Pilot pressure
- (10) Low & reverse brake pressure
- (11) Low clutch pressure
- (12) 2-4 brake pressure

G: EXTENSION CASE

