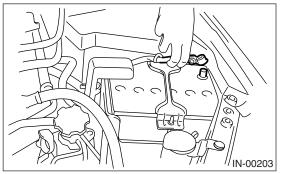

## 7. Knock Sensor

## A: REMOVAL

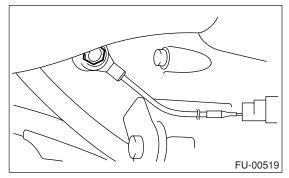
- 1) Remove the collector cover.
- 2) Disconnect the ground cable from battery.



- 3) Remove the intercooler. <Ref. to IN(H4DOTC)-
- 12, REMOVAL, Intercooler.>
- 4) Disconnect the knock sensor connector.



5) Remove the knock sensor from cylinder block.



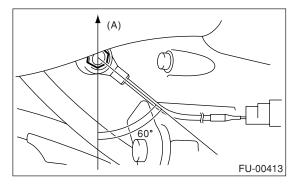
## **B: INSTALLATION**

1) Install the knock sensor to cylinder block.


## NOTE:

Extraction area of knock sensor cord must be positioned at a  $60^{\circ}$  angle relative to the engine rear.

Tightening torque: 24 N⋅m (2.4 kgf-m, 17.4 ft-lb)



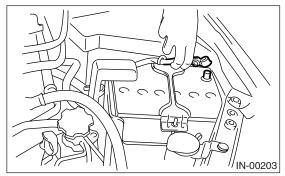
- (A) Front side
- 2) Connect the knock sensor connector.



3) Install the intercooler.

<Ref. to IN(H4DOTC)-12, INSTALLATION, Intercooler.>

4) Connect the battery ground cable to battery.



5) Install the collector cover.