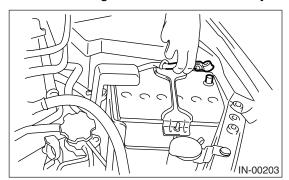
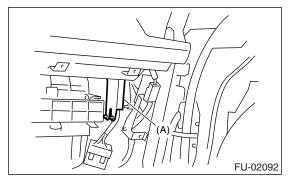
21.Main Relay

A: REMOVAL

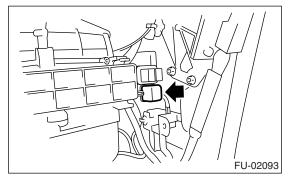
1) Disconnect the ground cable from battery.



- 2) Remove the glove box. <Ref. to EI-51, REMOV-AL, Glove Box.> $\,$
- 3) Remove the harness cover (A).



4) Disconnect the connector from main relay.



B: INSTALLATION

Install in the reverse order of removal.