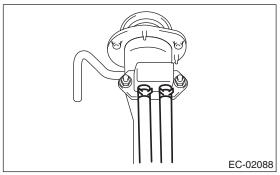
14.Shut Valve

A: REMOVAL

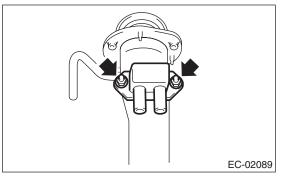
1) Remove the fuel filler pipe.

<Ref. to FU(H4DOTC)-51, REMOVAL, Fuel Filler Pipe.>

2) Disconnect the evaporation hoses from shut valve.



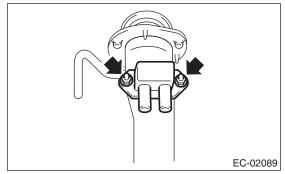
3) Remove the shut valve from fuel filler pipe.



B: INSTALLATION

Install in the reverse order of removal.

Tightening torque: 4.5 N⋅m (0.46 kgf-m, 3.3 ft-lb)



C: INSPECTION

Make sure the hoses are not cracked or loose.